
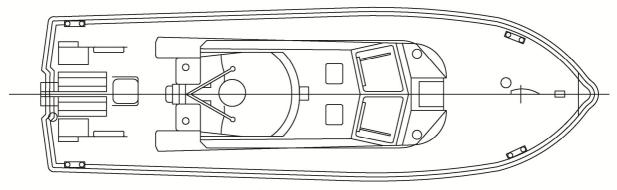
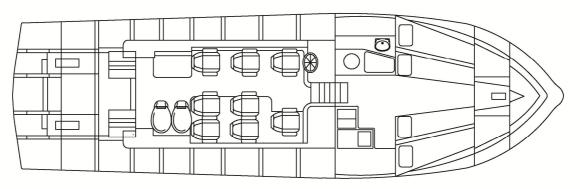
## **FAST PASSENGER LAUNCH**

## WILVENTURE II





Maindeck



**Below Maindeck** 

Sca	le									
0	1	2	3	4	5	6	7	8	9	10m
1 .	1 .	T	. 1 .	1	. 1	. 1 .	1	. 1 .		. I

## **FAST PASSENGER LAUNCH**

## WILVENTURE II



GENERAL

Type of Vessel: Fast Launch / Pilot Boat

Builder: Fairey Marinteknik / Holyhead Marine Services

Build Date, Place: 1988 Re-built 2004, UK

Classification: MCA Workboat Code Cat 2 (60 miles) 12 pax

MCA Pilot Boat - Occasional Use

DIMENSIONS

 Length O.A.:
 12.9m

 Beam O.A.:
 4.26m

 Draft Aft:
 1.14m

**PERFORMANCE** 

Free Running Speed: 22 knots

**PROPULSION SYSTEM** 

Main Engines:2 x Scania DI9 46MTotal Power:704hp (525Kw)@ 2200 rpmMarine Transmissions:2x Twin Disc MG5082A 1.06:1.

BPM VD180 V-Drives

Propulsion: 2 x 5 blade fixed pitch propellers

**AUXILIARY EQUIPMENT** 

Generator Sets: MASE/Yanmar - 6.5Kw
Electrical System: 24V DC and 220V shore supply

**DECK EQUIPMENT** 

Pilot Rail: Hadrian Safety Rail

**TANK CAPACITIES** 

 Fuel Oil:
 1600 ltr

 Fresh Water:
 750 ltr

**ACCOMMODATION** 

Large Wheelhouse with air conditioning and 8 marine suspension seats. Below deck 1  $\times$  2 berths, WC and shower, Galley.

**NAVIGATION & COMMUNICATION EQUIPMENT** 

Searchlight: 2 x Seematz

Compass: Sestrel Speed

Radar: Furuno FR7062

GPS: Furuno GP32

Echo Sounder: Raymarine ST60

VHF Radio: 1 x Icom IC-M601VHF/DSC/

Hailor 1x Icom IC-M401

Handheld VHF: 1 x lcpm M3 Euro
Navtex: Furuno NX300
Chart Plotter: Seiwa Explorer MK2
AIS: Comar Class B AIS
Phone: Motorolla GSM phone
EPIRB: Tron 40s 406mhz